## National Fire Equipment Ltd.

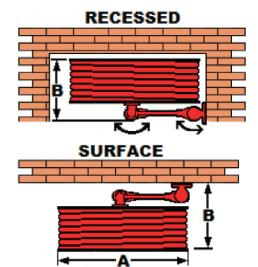
## MODEL HRS CONTINUOUS FLOW HOSE REELS

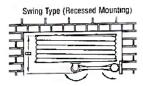


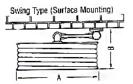
The ultimate reel/hose combination for industrial washdown! Operates in seconds, packs away in seconds. The 1" diameter PVC coated hose is both rugged and easy to clean. For hose that operates in near freezing temperatures; upgrade to our premium EPDM multipurpose hose. All models come complete with combination fog/straight stream nozzle. Also suitable for special application fire protection (dentention areas, etc). These swing type hose reels have a double 180° rotating hinge which allows hose reels to be mounted in a recessed wall.


Our HRS hose reels are tested and approved by European Standard EN671 (British Standards Institution) and Australian Standards AS1221 (QAS Australia). These approvals require the certification authority to carry out regular inspection of the hose reel manufacturing facility, testing of hose reels and auditing of quality systems.

- Side Plate powder painted finish red
- PVC coated, non collapsible hose
- Threaded Inlet connection
- · Outlet connection for hose can be rotated for left and right direction
- Fog/straight stream nozzle
- · Waterways made from non ferrous metals; for corrosion protection
- Maximum working pressure: 215 Psi, test pressure: 290 Psi









Model No.	Туре	Mounting	A Dimension	<b>B</b> Dimension	Capacity
HRS-047	Fixed Manual	Surface	22" (559mm)	12 1/4" (310mm)	1" x 98" (25mm x 30m)
HRS-047 -75	Fixed Manual	Surface	22" (559mm)	9 1/2" (240mm)	1" x 75" (25mm x 23m)
HRS-038-12	Swing Manual	Rec/Surf	22" (559mm)	11 3/4" (299mm)	1" x 98" (25mm x 30m)
HRS-038-12-75	Swing Manual	Rec/Surf	22" (559mm)	11 3/4" (299mm)	1" x 75" (25mm x 23m)
HRS-061	Swing Auto	Rec/Surf	22" (559mm)	11 3/4" (299mm)	1" x 98" (25mm x 30m)
HRS-061-75	Swing Auto	Rec/Surf	22" (559mm)	11 3/4" (299mm)	1" x 75" (25mm x 23m)



TORONTO: (905) 761-6355 Toll Free: (800) 267-8508 National Fire Equipment Ltd. | OTTAWA: (613) 723-6071

BURNABY: (604)-299-4498

VANCOUVER: (604) 420-1131 Toll Free: (800)-667-2138

EDMONTON: (780) 455-3870 Toll Free: (888)-891-1008

MONCTON: (506) 859-7277 Toll Free: (877) 816-3473

www.nationalfire.com

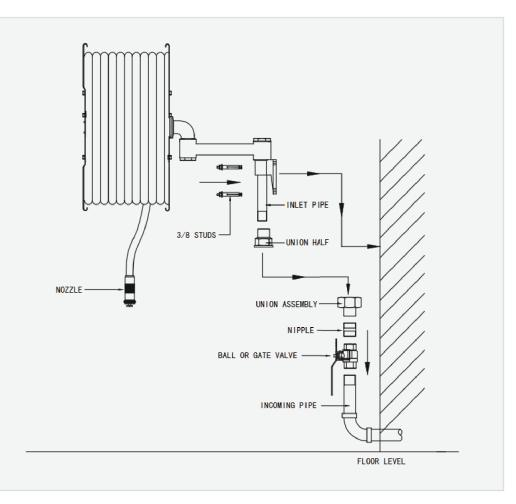
CALGARY: (403) 236-5661

MISSISSAUGA: (905) 565-1385



## National Fire Equipment Ltd.

## INSTALLATION INSTRUCTIONS FOR HRS REELS



Step 1: Securly mount hose reel bracket to wall using 3/8" studs.

Step 2: Attach valve, nipple and union assembly to the incoming pipe connection\*.

Step 3: Attach the half union into the inlet pipe connection on the reel.

Step 4: Align and secure the union assembly to the corresponding union half.

Step 5: Fill hose reel with water and close nozzle. Check for leakage.

Step 6: Close ball valve and open nozzle to depressurize hose.

\*IMPORTANT: Install with bottom water feed only



National Fire Equipment Ltd.

TORONTO: (905) 761-6355 Toll Free: (800) 267-8508 OTTAWA: (613) 723-6071 VANCOUVER: (604) 420-1131 Toll Free: (800)-667-2138 EDMONTON: (780) 455-3870 Toll Free: (888)-891-1008 MONCTON: (506) 859-7277 Toll Free: (877) 816-3473

BURNABY: (604)-299-4498 www.nationalfire.com CALGARY: (403) 236-5661

MISSISSAUGA: (905) 565-1385