

National Fire Equipment Ltd.

3" STATION MONITOR 1250 GPM FP-1200

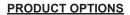
SPECIFICATIONS

National Fire/ Fire Pro® station monitors were specifically designed to meet all requirements of municipal and petrochemical applications. The balanced flow single waterway design and precision machining on swivel joints reduces friction loss while improving stream and distance, and ensures ease of operation at all pressure/ flow ranges. Carbon Steel construction with 304 stainless steel swivels. Standard red polyester powder coating inside and out protect against corrosion.

Type 304 stainless steel ball bearings in joints ensure easy movement and reliable operation.



- 3" Waterway to 2-1/2" Outlet
- · Seamless carbon or stainless steel construction
- · Low friction loss
- Zerk fitting for lubrication
- 360° horizontal and 120° vertical travel
- 1200 GPM (4542 lpm)



Drainage Provisions Gauge and Guard Metric Flances Parallel Handle Shut Off Valve Steering Wheel Handle

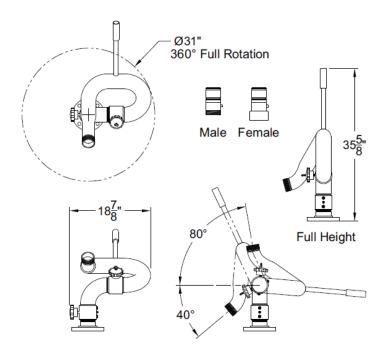
FINISHES:


Customer Colors _____ (Specify)



FP3F-1200 Shown

Model	Inlet	Outlet	Weight
	In (mm)	In (mm)	Lbs (kg)
FP3-1200	3" FLANGE	3" (76) Waterway W/	52
	(64)	2-1/2" (64) Male Thread	(24)
FP3 (F/M)-1200	3" FLANGE	3" (76) Waterway W/	52
	(64)	2-1/2" (64) Male Thread	(24)
FP4-1200	4" FLANGE	3" (76) Waterway W/	52
	(76)	2-1/2" (64) Male Thread	(24)





TORONTO: (905) 761-6355 Toll Free: (800) 267-8508

VANCOUVER: (604) 420-1131 Toll Free: (800)-667-2138

BURNABY: (604)-299-4498 www.nationalfire.com EDMONTON: (780) 455-3870 Toll Free: (888)-891-1008

CALGARY: (403) 236-5661

MONCTON: (506) 859-7277 Toll Free: (877) 816-3473

MISSISSAUGA: (905) 565-1385